#### **PAPER • OPEN ACCESS**

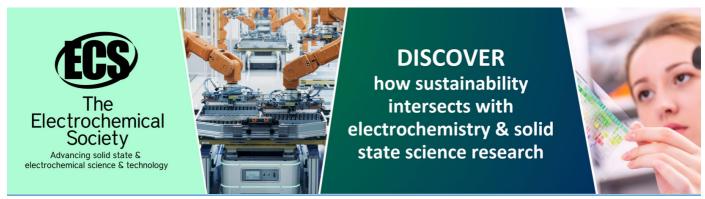
# Taxation Instruments for the Support of Research and Advanced Development Expenses in the Manufacturing Sector of the Economy

To cite this article: R G Akhmadeev and O A Bykanova 2021 *IOP Conf. Ser.: Earth Environ. Sci.* **666** 062140

View the article online for updates and enhancements.

### You may also like

- The Use of Factor Analysis of the Cost When Justifying the Directions of Innovative Development of Crop Production (on the Example of the Grain Complex of the Pskov Region)
   I P Voiku, V A Kuchuk and I S Sandu
- <u>The activities and funding of IRPA: an overview</u>
  Geoffrey Webb
- Expense Manager Application
   A Velmurugan, J Albert Mayan, P
   Niranjana et al.



doi:10.1088/1755-1315/666/6/062140

# Taxation Instruments for the Support of Research and Advanced Development Expenses in the Manufacturing Sector of the Economy

## R G Akhmadeev<sup>1</sup>, O A Bykanova<sup>2</sup>

<sup>1</sup>Department of Accounting and Taxation, Plekhanov Russian University of Economics, Stremyanny lane, 36, Moscow, 117997, Moscow, Russian Federation <sup>2</sup>Department of Higher Mathematics, Plekhanov Russian University of Economics, Stremyanny lane, 36, Moscow, 117997, Moscow, Russian Federation

Abstract. The goal of this research is studying the results achieved by using the existing taxation instruments regulating the creation of R&D expenses during the profits tax calculation and payment in the manufacturing sector of the economy of the Russian Federation. The main methods of this research are the analysis and the generalization of regulatory documents, as well as the mathematical representation based on the extrapolation of empiric data on the structure of R&D expenses incurred within 2012-2018 on the profit tax base. In terms of expense tracking, Russian tax legislation prescribes complicated procedures for R&D expenses accounting taking into consideration such limitation as using a minimum of 75% of the labor costs. The mechanism of fiscal expansion for the innovative activities in terms of R&D is separate from the methods of innovation process implementation, including the product life cycle phases and innovation process stages. Due to this, it is important to treat manufacturing enterprises as a separate category, because their operations are innovation-active. In practice, we suggest expanding the existing list of innovative activities in strategic areas of the country's economic safety in order to increase the rates of high-end technology introduction in manufacturing.

#### 1. Introduction

In the last years, some significant tax arrangements were imposed at the national level to stimulate innovative activities. The legal basis of it is the sector development strategy for manufacturing until 2020, ratified at the federal level in 2016. It takes into consideration further stimulation prospects for up to 2030 and it clearly defines the main goals and objectives for the national administration in order to maintain national security. The increase of fiscal stimulation on companies' innovative activities through the optimization of the administrative mechanism for the research, development and engineering expenses, which are taken into account when calculating the profit tax base.

#### 2. The relevance and scientific merit of the problem, short literature review

Most of the Russian researchers and practitioners speak of the poor results of the taxation instruments in place, helping create the conditions necessary to maintain high-quality innovative economic growth. They mean the changes to the fiscal legislation of 2018 that do not reflect the nature of systemic R&D result formation and their record in the payment of profit tax. According to Mayburov (2018), this selective approach without the consideration of sector features prevents companies, primarily industrial and manufacturing, from the formation of an efficient motivation system. According to Sopilko (2017),

Content from this work may be used under the terms of the Creative Commons Attribution 3.0 licence. Any further distribution of this work must maintain attribution to the author(s) and the title of the work, journal citation and DOI.

doi:10.1088/1755-1315/666/6/062140

the insufficient targeting of the exemptions and concessions granted reflects the methodological inferiority of the existing laws in terms of R&D accounting for taxation because the individual approach to manufacturing companies within the economic sectors is not used (Vasi, 2012). Besides, the existing fiscal legislation has no provisions for the maintenance of the R&D demand (Shtefan, 2017), which is a drawback for both the economy in general and for the manufacturing enterprises in particular (Weyzig, 2013). Thus, the lack of a uniform methodological approach, according to Vatin (2014), can be the factor hindering the full-scale practical implementation of forecasted innovations in a given economy sector in mid-term.

The study of foreign experience of using taxation instruments to support R&D expenses shows a wider application of fiscal advantages in various economy sectors. The international research of Bartelsman (2003), Basile (2009), and Meunier (2014) shows a general trend for granting tax preferences to manufacturing enterprises in developed countries. According to Castellani (2004), Defever (2012), and Brueller (2018), granting sectoral tax concessions better stimulates the research and development and the economic activity of innovative businesses. However, most of the countries set limitations for R&D expenses depending on the efficiency of the actions taken and taking into account the economic indicators of the subjects. For example, a statutory tax deduction for the R&D expenses of up to 125% is used in Australia taking into consideration the value growth for the R&D expenses incurred if they have an adverse effect (Erdmann, 2017). In order to limit the volume of the expenses incurred by the state, most of the developed countries use this uniform approach: they set a top border for the R&D expenses (Giroud, 2013) that can actually reduce the assessed amount of the corporate tax for the calendar year. This value is 10% in Japan, 35% in Spain, and 50% in Taiwan (Hongkang, 2019).

#### 3. Setting the research objective

The goal of this research is studying the results achieved by using the existing taxation instruments regulating the creation of R&D expenses during the profits tax calculation and payment in the manufacturing sector of the economy of the Russian Federation.

#### 4. Theoretical part

The Russian laws on the profit tax have some special provisions for the accounting of R&D expenses incurred. First of all, the expenses incurred must have a clear list of the following cost items:

- a) creating new or improving existing products, manufacturing arrangements or innovation management;
- b) charges to special funds for supporting research, development or innovation activities in accordance with the regulations that reduce the tax to the amount of up to 1.5% of all incomes in the calendar year.

The R&D expenses recognized for income tax reduction are grouped according to the activities implemented, forming up the following classification:

- a) material expenses (excluding the purchase of components requiring workshop mounting or semi-finished products requiring additional treatment, including third-party services);
  - b) accumulated depreciation (excluding buildings and constructions);
- c) salaries of the employees performing the works described in the payment type list (e.g. sick days are not included);
  - d) the cost of contracted works performed under the R&D agreements;
  - e) other R&D expenditures (no more than 75% of the payroll fund).

However, manufacturing enterprises incurring R&D expenses have to use a complicated procedure for separate expenditure accounting because they are combined with the core activity funds. For example, if depreciable assets are used for something other than manufacturing products requiring R&D activities, the depreciation charges shall be split according to the types of activity using economically justified indicators (Scervini, 2012). This procedure shall be specifically ratified in the accounting policy for profit taxation. However, within the classification of the R&D costs incurred the depreciation

doi:10.1088/1755-1315/666/6/062140

amounts must be represented as other expenditures subject to regulation. We deem this approach methodologically wrong.

The procedure for the inclusion of bonus depreciation in R&D expenses is also arguable. If the organization sets forth the use of bonus depreciation in its accounting policy (Kuznetsov, 2017), the following limitations are applied:

- a) Up to 10% for capital assets, including the expenditures associated with finishing construction, reconstruction, and modernization;
- b) Up to 30% for the physical assets included in depreciation groups 3-7, taking into account the expenses on finishing construction, refitting, reconstruction, modernization and technical retooling.

However, the regulators do not consider it a reason for profit tax base reduction in the form of bonus depreciation if the capital assets were not purchased in direct association with performing some specific R&D activities. Therefore, the assertion of the legitimacy of accounting such depreciation costs is only possible during the pre-trial tax dispute settlement by providing necessary arguments. In general, the R&D expenses incurred are recognized for taxation purposes irrespective of the end result. The basis for their closure is represented by the completion certificates signed by the parties for the entire work or its parts.

Another option for the accounting of R&D expenses incurred by a manufacturing company can be used for the reduction of the tax base in the covered period among other expenditures to the amount of the actual expenses incurred (completed research or individual stages of work) using the multiplying factor of up to 1.5. The basis of this type of R&D expenses accounting is the list of relevant activities specifying the key areas of the Russian economy that was ratified by the Government of the Russian Federation. Due to the changes to fiscal legislation of 2018, the R&D expenses included in the list ratified by the Government of the Russian Federation can be accounted both combined with other expenses and during the formation of the initial cost of an intangible asset. In this case, the vested priorities of the intangible assets are subject to depreciation through the general procedure, or they can be accounted for combined with straight-line costs allocated for the following two years. The selected accounting procedure shall be set forth in the company's accounting policy.

In order to apply the multiplying factor to the relevant R&D activities, it is necessary to submit a special report to the tax office at the place of company registration on a yearly basis. Within the framework of compliance activities, the regional branch of the FTS of Russia can conduct audits involving specialized research organizations. Manufacturing companies shall submit their reports together with the tax declaration for every completed R&D activity or their stages taking into account the compliance with the national standards for scientific-technical reports. It must be noted, that if an organization did not submit its report, there is no reason for applying the multiplying factor of 1.5 to the expenses incurred due to the completed R&D activities. Besides, the relevant types of R&D expenses are not recognized if they were completed in different fiscal periods due to the provisions of tax legislation. Therefore, a manufacturing company can lose its right to tax base reduction for the next year, if the R&D works were completed partially, e.g. when they are implemented in stages.

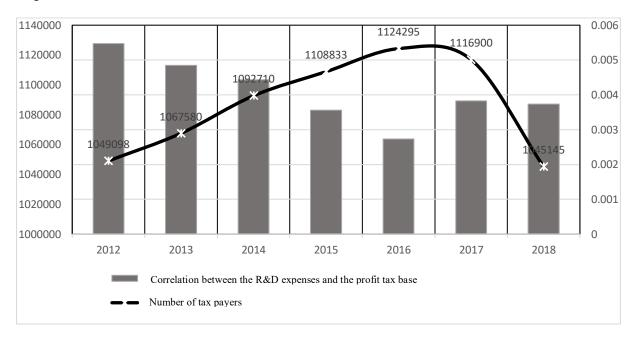
#### 5. Practical results of the experimental research

In this research, we used the extrapolation-based analysis to the data from the FTS of Russia on the taxpayers incurring R&D expenses in the period of 2012-2018. (Fig. 1)

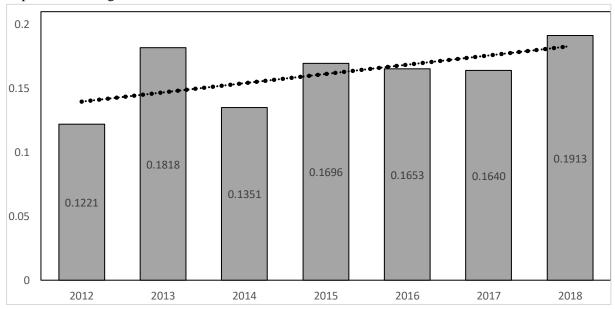
The practical data obtained indicate the general reduction of the number of companies incurring R&D expenses in the period of analysis (2012-2018). The reduction can be characterized by the following equation  $y = -14187x^2 + 6*10^7x - 6*10^{10}$  ( $y = -14187x^2 + 6*10^7x - 6*10^{10}$  ( $R^2 = 0.9$ ). However, the general trend in the correlation of the R&D expenses share and the profit tax base corresponds to the following decreasing function: = -0.0003x + 0.0054 ( $R^2 = 0.6$ ). The mechanism of fiscal expansion for the innovative activities in terms of R&D is separate from the methods of innovation process implementation, including the product life cycle phases and innovation process stages. The comparative analysis of the correlation between the R&D expenses ratified in the list of the Government of the Russian Federation with the multiplying factor of 1.5 in the period of 2012-2018 and

doi:10.1088/1755-1315/666/6/062140

the profit tax base allowed the quality assessment of the role of the state in supporting the R&D activities (Fig. 2).



**Figure 1.** The proportion of the number of taxpayers and the share of R&D expenses in the profit tax base. Composed by the authors according to the statistics from the FTX of Russia https://www.nalog.ru/rn77/related\_activities



**Figure 2.** The dynamics of the correlation between the incurred R&D expenses with the multiplying factor of 1.5 and the profit tax base. Composed by the authors according to the statistics from the FTX of Russia https://www.nalog.ru/rn77/related\_activities.

The practical data obtained indicate the increase in the number of companies incurring the R&D expenses with the multiplying factor of 1.5 to the profit tax base in the analyzed period (2012-2018), which is characterized by the following equation y = 0.0072x + 0.1324.

doi:10.1088/1755-1315/666/6/062140

#### 6. Conclusions

The comparison of the key instruments of the fiscal stimulation of innovation used by manufacturing companies led us to the following conclusions. Currently, there is no uniform approach to the determination of the list of fiscal instruments providing for the innovative growth of the manufacturing sector (Siemsen, 2017). There is a general trend towards reducing R&D expenses and simultaneous increased use of R&S taxation instruments for the purposes of national economic security. In this case, the most important types of R&D expenses for the manufacturing companies can be divided into the following areas:

- a) Developing space technologies using nanometric precision and production-oriented;
- b) Developing forms and methods of automated control for complex objects, as well as industrial processes;
- c) Developing relevant technologies for exhaust gas clean-up at industrial companies and energy providers;
  - d) Developing innovative technologies to improve security in the coal mining industry.

Taking into consideration the results of the analysis of the obtained data, the authors suggest expanding the existing list of strategic areas recognized for the taxation purposes with the multiplying factor for R&D expenses in order to promote the use of high-end technologies in the manufacturing sector.

#### 7. References

- [1] Bartelsman E, Beetsma R 2003 Why pay more? Corporate tax avoidance through market transfer pricing in OECD countries *Journal of Public Economics* vol 87 pp 2225–2252
- [2] Basile R, Castellani D, Zanfei A 2009 National boundaries and the location of multinational firms in Europe *Papers in Regional Science* vol 88(4) pp 733–748
- [3] Brueller N, Carmeli A, Markman G 2018 Linking merger and acquisition strategies to post-merger integration: A configurational perspective of human resource management *Journal of Management* vol 44(5) pp 1793–1818
- [4] Castellani D, Zanfei A 2004 Choosing international linkage strategies in the electronics industry: The role of multinational experience *Journal of Economic Behavior & Organization* vol 53(4) pp 447–475
- [5] Defever F 2012 The spatial organization of multinational firms *Canadian Journal of Economics* vol 45(2) pp 672–697
- [6] Desai M, Foley C, Hines J 2006 The demand for tax haven operations *Journal of Public Economics* vol 90(3) pp 513–531
- [7] Erdmann L, Schirrmeister E 2017 Constructing transformative scenarios for research and innovation futures *Foresight* vol 18(3) pp 238–252
- [8] Giroud X 2013 Proximity and investment: Evidence from plant-level data *Quarterly Journal of Economics* vol 28(2) pp 861–915
- [9] Hekkert M 2007 Functions of innovation systems: a new approach for analyzing technological change *Technol Forecast* vol 74(4) pp 413–432
- [10] Hongkang X, Mai D, Jia W 2019 The effect of local political corruption on earnings quality *Review of Quantitative Finance and Accounting* vol 53 pp 551–574
- [11] Kuznetsov I A, Malitskaya V B, Sukhova VE, Ivanova AV, Proskurina I Yu (2017) Innovation activity of Russian business entities and its determinants *European Research Studies Journal* vol 20 (3) pp 395-402
- [12] Mayburov I, Kireenko A 2018 Tax reforms and elections in modern Russia *Journal of Tax Reform* vol 4 (1) pp 73-94
- [13] Meunier S 2014 Divide and Conquer? China and the cacophony of foreign investment rules in the EU *Journal of European Public Policy* vol 21(7) pp 996–1016
- [14] Scervini F 2012 Empirics of the median voter: democracy, redistribution and the role of the middle class *Econ Inequal* vol 10 pp 529–550

doi:10.1088/1755-1315/666/6/062140

- [15] Shtefan Y G, Zimakova L A, Vakhrushina M A, Malitskaya V B, Chirkova MB (2017) Stages of economic substantiation analysis and modeling for the meat processing companies' price strategy *Espacios* vol 38 (49) pp 16 -20
- [16] Siemsen E, Roth A, Balasubramian S 2017 How motivation, opportunity, and ability drive knowledge sharing: The constraining factor model *Journal of Operations Management* vol 26 pp 426–445
- [17] Sopilko N, Kovaleva E, Orlova A, Grigoryeva A, Navrotskaia N 2017 Dynamics factors and slow-response characteristics of Russian trade ties *Journal of Advanced Research in Law and Economics* vol 8 (2) pp 625-634
- [18] Vasi I, King B 2012 Social movements, risk perceptions, and economic outcomes: The effect of primary and secondary stakeholder activism on firms' perceived environmental risk and financial performance *American Sociological Review* vol 77(4) pp 573–596
- [19] Vatin N, Nemova D, Khazieva L, Chernik D 2014 Distant learning course «Energy efficient refurbishment management» *Applied Mechanics and Materials* vol 6 pp 635-637
- [20] Weyzig F 2013 Tax treaty shopping: Structural determinants of foreign direct investment routed through the Netherlands *International and Tax Public Finance* vol 20(6) pp 910–937