PERSEUS I: A DISTANT SATELLITE DWARF GALAXY OF ANDROMEDA

NICOLAS F. MARTIN^{1,2}, EDWARD F. SCHLAFLY², COLIN T. SLATER³, EDOUARD J. BERNARD⁴, HANS-WALTER RIX², ERIC F. BELL³, ANNETTE M. N. FERGUSON⁴, DOUGLAS P. FINKBEINER⁵, BENJAMIN P. M. LAEVENS^{1,2}, WILLIAM S. BURGETT⁶,

KENNETH C. CHAMBERS⁶, PETER W. DRAPER⁷, KLAUS W. HODAPP⁶, NICHOLAS KAISER⁶, ROLF-PETER KUDRITZKI⁶,

EUGENE A. MAGNIER⁶, NIGEL METCALFE⁷, JEFFREY S. MORGAN⁶, PAUL A. PRICE⁸, JOHN L. TONRY⁶, RICHARD J. WAINSCOAT⁶,

AND CHRISTOPHER WATERS⁶

¹ Observatoire astronomique de Strasbourg, Université de Strasbourg, CNRS, UMR 7550, 11 rue de l'Université, F-67000 Strasbourg, France;

nicolas.martin@astro.unistra.fr

² Max-Planck-Institut für Astronomie, Königstuhl 17, D-69117 Heidelberg, Germany

³ Department of Astronomy, University of Michigan, 500 Church St., Ann Arbor, MI 48109, USA

⁴ Institute for Astronomy, University of Edinburgh, Royal Observatory, Blackford Hill, Edinburgh EH9 3HJ, UK

⁵ Harvard-Smithsonian Center for Astrophysics, 60 Garden Street, Cambridge, MA 02138, USA

⁶ Institute for Astronomy, University of Hawaii at Manoa, Honolulu, HI 96822, USA

Department of Physics, Durham University, South Road, Durham DH1 3LE, UK

⁸ Department of Astrophysical Sciences, Princeton University, Princeton, NJ 08544, USA

Received 2013 September 30; accepted 2013 October 15; published 2013 November 26

ABSTRACT

We present the discovery of a new dwarf galaxy, Perseus I/Andromeda XXXIII, found in the vicinity of Andromeda (M31) in stacked imaging data from the Pan-STARRS1 3π survey. Located 27°9 away from M31, Perseus I has a heliocentric distance of 785 ± 65 kpc, compatible with it being a satellite of M31 at 374^{+14}_{-10} kpc from its host. The properties of Perseus I are typical for a reasonably bright dwarf galaxy ($M_V = -10.3 \pm 0.7$), with an exponential half-light radius of $r_h = 1.7 \pm 0.4$ arcmin or $r_h = 400^{+105}_{-85}$ pc at this distance, and a moderate ellipticity ($\epsilon = 0.43^{+0.15}_{-0.17}$). The late discovery of Perseus I is due to its fairly low surface brightness ($\mu_0 = 25.7^{+1.0}_{-0.9}$ mag arcsec⁻²), and to the previous lack of deep, high quality photometric data in this region. If confirmed to be a companion of M31, the location of Perseus I, far east from its host, could place interesting constraints on the bulk motion of the satellite system of M31.

Key words: galaxies: individual (Perseus I, Andromeda XXXIII) - Local Group

Online-only material: color figures

1. INTRODUCTION

Aside from the individual importance of dwarf galaxies to constrain low-mass galaxy formation in a cosmological context, these faint systems are powerful probes of their environment. Not only can they be used to study the intricacies of star formation processes in their comparatively shallow potentials (e.g., Brown et al. 2012) or constrain the dark matter content of their host (e.g., Watkins et al. 2010), but they can also provide information on the transverse bulk motion of external satellite systems with an accuracy that is difficult, or even impossible to reach through direct proper motion measurements (van der Marel & Guhathakurta 2008). In this context, satellite dwarf galaxies at large projected distances from their hosts are particularly valuable. However, they also prove the most difficult to find as they require the surveying of larger and larger swaths of the sky at increasing distances from their hosts.

Our view of the satellite system of the Andromeda galaxy (M31) has been transformed over the last decade through systematic observations of its surrounding regions. The Pan-Andromeda Archeological Survey (PAndAS; McConnachie et al. 2009) unveiled many new companion dwarf galaxies of M31 (e.g., Martin et al. 2013a), yet the survey limits confine these discoveries within $\sim 150 \text{ kpc}$, or $\sim 11^{\circ}$, from M31 in projection. In parallel, the latest releases of the Sloan Digital Sky Survey (SDSS, DR8 and beyond; Aihara et al. 2011) include the coverage of large regions south of M31, which led to the discovery of its two distant satellite dwarf galaxies, And XXVIII and And XXIX, located at 27°.7 and 15°.1, respectively

(Bell et al. 2011; Slater et al. 2011). But it is now the 3π survey conducted with the first telescope of the Panoramic Survey and Rapid Response System (Pan-STARRS1, or PS1 for short; Kaiser et al. 2010) that currently holds the best promise for the discovery of distant companions of M31. Conducted in optical and near-infrared bands, this survey is effectively not limited in its coverage around M31, thereby opening the possibility to efficiently uncover reasonably bright ($M_V \lesssim -8.5$) dwarf galaxies beyond the virial radius of their host. Already, PS1 has enabled us to find two bright dwarf galaxies, Lacerta I and Cassiopeia III (Martin et al. 2013b), with the former located at 20°.3 from M31.

In this Letter, we present the discovery of a new system found in the PS1 3π imaging data. Located at 27.9 from M31 on the sky, it appears to be the satellite most distant from M31 in projection. The new dwarf galaxy is located in the Perseus constellation, but is also likely a satellite of M31, so we follow the dual-naming convention emphasized in Martin et al. (2009) to avoid ambiguity and refer to it as Perseus I (Per I), or Andromeda XXXIII. The structure of the Letter is as follows: Section 2 focuses on the PS1 survey and the data used for this work, Section 3 presents the derivation of the new dwarf galaxy's properties, and finally we discuss the implications of this discovery in Section 4.

2. THE Pan-STARRS1 SURVEY

The PS1 3π survey (K. C. Chambers et al., in preparation) is conducting an imaging survey of the sky north of declination -30° . The dedicated PS1 1.8 m telescope observes the sky in five photometric bands ranging from the blue to the near infrared ($g_{P1}r_{P1}i_{P1}z_{P1}y_{P1}$; Tonry et al. 2012) with a wide-field, 1.4 Gpixel camera which has a total field of view of 3.3 deg². This ensures a rapid scanning of the sky with four planned observations per year and per filter. Each of these images has an exposure time of 43/40/45/30/30 s in the $g_{P1}/r_{P1}/i_{P1}/z_{P1}/y_{P1}$ bands, respectively (Metcalfe et al. 2013), with a median image quality of 1.27/1.16/1.11/1.06/1.01 arcsec for these bands. Once the individual frames are downloaded from the summit, they are automatically processed with the Image Processing Pipeline (Magnier 2006, 2007; Magnier et al. 2008) to generate a photometric catalog.

At the time of this Letter, the region around M31 had been observed for three consecutive seasons starting in 2010 May, resulting in a total of up to 12 exposures per band. However, weather, chip gaps, and technical problems translate into a varying but lower number of exposures available for stacking at any location in the survey. In the region around the new dwarf galaxy, this translates into 10σ completeness limits of 22.2/22.0 in the $r_{\text{P1}}/i_{\text{P1}}$ bands, respectively, and a coverage factor close to unity.

In order to optimize the photometric catalog around the new dwarf galaxy (see E. Bernard et al., in preparation for more details), we combine all the individual images from all bands in this region to produce the deepest possible image from which sources are detected. Forced photometry is then performed at the location of these detections on all individual images. The catalogs thereby produced are averaged for a given detection and band, before being calibrated onto the PS1 photometric system via the single exposure PS1 catalog (Schlafly et al. 2012). The photometry is performed with the DAOPHOT/ALLSTAR/ALLFRAME suite of programs (Stetson 1994), and only objects with uncertainties lower than 0.2 in both the $r_{\rm P1}$ and the $i_{\rm P1}$ band are kept. An additional cut on the absolute value of the sharpness parameter (<2) and a magnitudedependent cut on χ ensures that the detections used below have the properties expected from point sources.

In what follows, the distance to M31 is assumed to be 779_{-18}^{+19} kpc (Conn et al. 2012) and, if necessary, we model the uncertainties on this value by drawing directly from the posterior probability distribution function (PDF) provided by these authors. All magnitudes are dereddened using the Schlegel et al. (1998) maps, and the following extinction coefficients: $A_{g_{P1}}/E(B - V) = 3.172$, $A_{r_{P1}}/E(B - V) = 2.271$, and $A_{i_{P1}}/E(B - V) = 1.682$ (Schlafly & Finkbeiner 2011).

3. PERSEUS I

In the six months following the discovery of Lac I and Cas III as overdensities of candidate red giant branch (RGB) stars at the distance of M31, the catalog of stellar detections in the stacked images of the 3π survey of PS1 has been cleaned of multiple repeats. These stemmed from the independent ingestion in the database of the overlapping regions of contiguous 0.5×0.5 sky cells used to locally stack images. Now that these spurious objects are removed from the global catalog of stacked sources, the source density on the sky is much smoother, enabling search algorithms to uncover fainter systems than the relatively bright Lac I and Cas III.

As a first step, we produce a fine-scale density map of M31 RGB-like stars within a region of $\pm 40^{\circ}$ east/west and north/ south from M31, with pixels of 1.5 on the side, which we then smooth with a Gaussian kernel of dispersion 3'. At the

distance of M31, this kernel corresponds to \sim 680 pc, typical of the size of its dwarf galaxies (Brasseur et al. 2011). The resulting map shows only a few significant detections above the background level, as expected, many of which correspond to known M31 dwarf galaxies. These can be as faint as And XXIV $(M_V = -7.6 \pm 0.5;$ Richardson et al. 2011) when the PS1 observing conditions are favorable. Some of these detections correspond to either foreground or background astrophysical objects, or to a few artifacts in the data, but a handful of them have the properties expected for candidate M31 dwarf galaxies. While most of these require follow-up observations to confirm their nature or reliably determine their properties, the detection centered on ICRS $(\alpha, \delta) = (3^{h}01^{m}23^{s}6, +40^{\circ}59'18'')$, which has no counterpart in NED⁹ or Simbad,¹⁰ is significant enough to yield the unambiguous detection of the new dwarf galaxy Perseus I/Andromeda XXXIII.

As shown in Figure 1, the location of Per I with respect to M31 is quite extreme, 27°.9 to the east. But we show below that its distance places it within the sphere of influence of M31. Whether it is truly bound to M31 or not needs to be confirmed from its systemic radial velocity but, if confirmed, Per I would be, along with And XXVIII, the furthest dwarf galaxy from M31 in projection. The figure also highlights that Per I is in fact within the SDSS footprint. However, it resides at the very edge of the survey and, in addition, this region was observed under very poor conditions. The combination of these two drawbacks led to Per I escaping searches of M31 satellites in SDSS DR8 (e.g., Slater et al. 2011). However, the SDSS images do show a feeble overdensity of sources at the location of Per I.

Figure 2 displays the color-magnitude diagram (CMD) of stars within two half-light radii of Per I, along with that of a field region of the same area, offset by 20' to the east of the dwarf galaxy. The CMD of the dwarf galaxy reveals a stellar overdensity below $i_{P1} \simeq 21.0$, the expected tip of the RGB (TRGB) of an old stellar population at the distance of M31. This overdensity is similar, but less pronounced than for Lac I and Cas III (Figure 2 of Martin et al. 2013b) and made more evident on the field-subtracted CMD displayed in Figure 3. The TRGB is well defined and will be used below to determine the heliocentric distance to the dwarf galaxy. Isolating these RGBlike stars reveals that they are clumped on the sky over a few arcminutes (right panel of Figure 2), as expected for an M31 dwarf galaxy.

We now proceed to determine the structural parameters, distance, and total magnitude of Per I based on the PS1 photometric catalog. These properties are summarized in Table 1.

3.1. Structure

Analogously to what we did for Lac I and Cas III, we determine the structural parameters of Per I with an updated version of the maximum likelihood technique presented in Martin et al. (2008). The algorithm explores a five-dimensional parameter space to calculate the likelihood of models of exponential radial density profiles with a constant background to represent the distribution of stars within 20' around Per I. The parameters of the models are the centroid of the dwarf galaxy, its exponential half-light radius (r_h), the position angle of its major axis (θ), its ellipticity ($\epsilon = 1 - b/a$, with a and b being, respectively, the major and minor axis scale lengths of the system), and the

⁹ http://ned.ipac.caltech.edu

¹⁰ http://simbad.u-strasbg.fr/simbad/

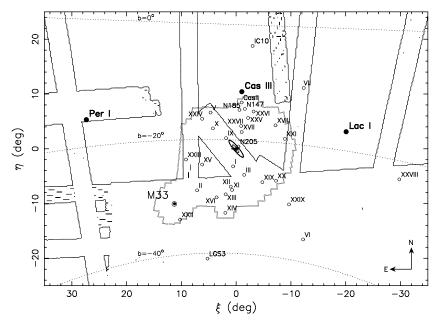


Figure 1. Distribution of dwarf galaxies around M31 and M33, projected on the tangential plane centered on M31. Known satellites are shown as open circles while filled circles locate the three dwarf galaxies uncovered within the PS1 3π data. The two polygons delimit the SDSS and PAndAS surveys (thin line and double line, respectively), and the dotted lines represent lines of Galactic latitude 0° , -20° , and -40° . Per I does overlap with the SDSS footprint, but the SDSS data in this region are of very poor quality.

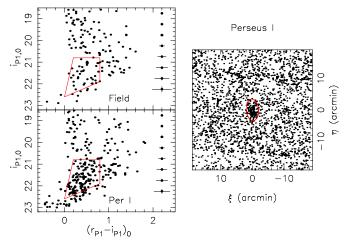


Figure 2. CMD of stars within two half-light radii of the center of Per I (bottomleft) and that of star within a similarly sized region, 20' to the east of Per I (top-left). Average photometric uncertainties are represented by the error bars to the right of the CMDs. The overdensity of stars in the dwarf galaxy's CMD is typical of bright RGB stars at the distance of M31. Stars specifically selected within the red polygon produce the spatial overdensity apparent on the map of the right panel. The red ellipse indicates the region within two half-light radii of the dwarf galaxy's centroid, as measured in Section 3.1. Data artifacts stemming from depth differences produce the linear overdensities visible at $\eta \sim 10^{\circ}$ and $\eta \sim -12^{\circ}$.

(A color version of this figure is available in the online journal.)

number of member stars within the chosen CMD selection box (N^*) .

The PDFs returned for the most relevant parameters are displayed in Figure 4. In all cases, the parameters have well behaved PDFs and a favored model that maximizes the likelihood can easily be determined. The PDF for N^* confirms that Per I contains 2–3 times fewer detected stars than Lac I or Cas III (see Martin et al. 2013b), thereby explaining why it initially went undetected in our original search, and why its structural parameters have larger uncertainties. We nevertheless confirm

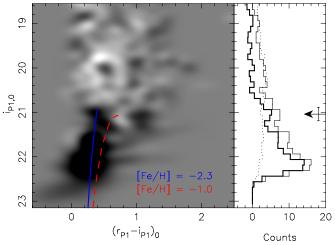


Figure 3. The left panel displays a field-subtracted, smoothed CMD of sources within three half-light radii of Per I (the smoothing kernel has a dispersion of 0.1 mag along both the color and magnitude axes). The overdensity of RGB Per I stars is clearly visible and consistent with PARSEC isochrones (Bressan et al. 2012) of age 12.7 Gyr and metallicity [Fe/H] = -2.3 (blue, full line), or [Fe/H] = -1.0 (red, dashed line), moved to the favored distance estimate for Per I (785 kpc, m - M = 24.49). The luminosity function of stars within two half-light radii of Per I is shown in the panel on the right as a thin line, and compared to the luminosity function of a larger field region scaled to the same area (dotted line). The field-corrected luminosity function of Per I is represented by the thick line. The arrow marks the TRGB of the dwarf galaxy derived in Section 3.2, and the vertical error bar attached to it represents the uncertainty on this value.

(A color version of this figure is available in the online journal.)

that Per I corresponds to a $>5\sigma$ detection above the background. The quality of the fit is also represented in the right-hand panel of the figure by the very good agreement between the favored exponential profile, compared to the radial surface density profile of the stars, binned following the favored centroid, half-light radius, and ellipticity.

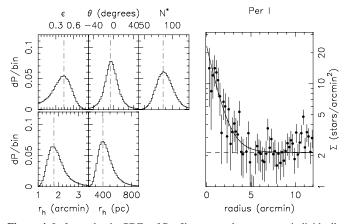


Figure 4. Left panels: the PDFs of Per I's structural parameters, individually marginalized over the other four parameters. The maxima of these PDFs (gray dash-dotted lines) are taken as the favored model parameters. Right panel: the radial density profile of the dwarf galaxy, binned when assuming the favored centroid, ellipticity, and position angle (filed circles). The profile is compared to the favored exponential profile determined by the two other parameters (r_h and N^* ; full line), along with the implied background level (dashed line). The uncertainties on the binned data are assumed to be Poissonian.

Table 1
Properties of Perseus I/Andromeda XXXIII

· · · ·	
$\overline{\alpha}$ (ICRS)	3 ^h 01 ^m 23 ^s .6
δ (ICRS)	+40°59′18″
ℓ (°)	147.8
<i>b</i> (°)	-15.5
$E(B-V)^{\mathrm{a}}$	0.115
$(m - M)_0$	24.49 ± 0.18
Heliocentric distance (kpc)	785 ± 65
M31-centric distance (kpc)	374^{+14}_{-10}
M_V	-10.3 ± 0.7
$\mu_0 (\mathrm{mag}\mathrm{arcsec}^{-2})$	$25.7^{+1.0}_{-0.9}$
Ellipticity	$0.43^{+0.15}_{-0.17}$
Position angle (N to E; °)	-6^{+15}_{-10}
r_h (arcmin)	1.7 ± 0.4
r_h (pc)	400^{+105}_{-85}

Note. ^a From Schlafly & Finkbeiner (2011).

Per I has a moderate ellipticity ($\epsilon = 0.43^{+0.15}_{-0.17}$), and its size is $r_h = 1.7 \pm 0.4$ arcmin, or 400^{+105}_{-85} pc once we fold in the distance to the system. These values are quite typical for a dwarf galaxy.

3.2. Distance

We use the TRGB, a good standard candle in the red (e.g., i_{P1}), to determine the distance to Per I. The probabilistic technique of Makarov et al. (2006) is applied under the assumption that Per I is dominated by old stellar populations of intermediate to low metallicities. It yields a TRGB magnitude of $i_{P1,0}^{TRGB} = 21.04 \pm 0.15$.

We determined in Martin et al. (2013b) that the absolute magnitude of the TRGB in the PS1 photometric system is $M_{i,P1}^{TRGB} = -3.45 \pm 0.10$, which yields the distance modulus of Per I, $(m - M)_0 = 24.49 \pm 0.18$, corresponding to a heliocentric distance of 785 ± 65 kpc. This distance is statistically equal to M31's. It is therefore very likely that the new dwarf galaxy is a bound satellite of M31, even though this will have to be confirmed definitively from the radial velocity measurements we are currently gathering. From the angular separation of Per

I from M31, and the heliocentric distances of both systems, we derive an M31-centric distance of 374^{+14}_{-10} kpc, similar to And XXVIII's distance on the other side of M31.

3.3. Total Magnitude

We reproduce the analysis of Martin et al. (2013b, Section 3.3) to determine the total magnitude of Per I: we start by summing up the flux contribution of all stars within the half-light radius of the dwarf galaxy that satisfy $20.7 < i_{P1,0} < 21.5$ and a colorcut to weed out obvious non-RGB stars. The expected flux contribution from foreground sources is calculated analogously, but over a larger field region. It is scaled to the area within Per I's half-light radius and subtracted from the flux of the dwarf galaxy. The resulting contamination-corrected flux is in turn doubled to determine the total flux of the dwarf galaxy from detected PS1 stars. We then use the PARSEC luminosity function of an old stellar population of intermediate metallicity (12.7 Gyr, [Fe/H] = -1.7), selected in the PS1 photometric system (Bressan et al. 2012), to correct this flux for stars fainter than $i_{P1,0} = 21.5$. This operation yields apparent magnitudes of $m_{rP1,0} = 15.0$ and $m_{iP1,0} = 14.5$.

With the PS1 g_{P1} observations barely grazing the TRGB of Per I, we are forced to rely on a comparative analysis with other, well-known dwarf galaxies to transform these magnitudes to the commonly used total magnitude in the V band. A comparison with And I, II, III, and V, accounting for their distance moduli, eventually yields a total magnitude of $M_V = -10.3 \pm 0.7$ for Per I.

4. CONCLUDING REMARKS

In this Letter, we present the discovery of a new Local Group galaxy, Perseus I, in the stellar catalog generated from stacked r_{Pl} - and i_{Pl} -PS1 imaging. The heliocentric distance to the new dwarf galaxy (785 ± 65 kpc) is indistinguishable from that of M31. This makes Per I a likely Andromeda companion, despite its sky position 27°.9 east of Andromeda, which corresponds to a projected distance of 374^{+14}_{-10} kpc. The size of Per I ($r_h = 400^{+105}_{-85}$ pc) is typical for a dwarf galaxy of this luminosity ($M_V = -10.3 \pm 0.7$).

If confirmed as a companion of M31 by radial velocity measurements, the location of Per I, far to the east of its host, makes it very useful to constrain the transverse motion of the M31 system as a whole, as exemplified by the analysis of van der Marel & Guhathakurta (2008). If Per I were moving within the Local Group with the motion of M31, the line-of-sight velocity vector of Per I (which can be determined with an accuracy of better than 1 km s^{-1}) would hold about half of the transverse motion of M31. Of course a proper modeling of the satellite's orbital properties and anisotropy would need to be folded in for a reliable analysis. However, combining the information provided by And VI, And XXVIII, Lac I, and Per I, all beyond 20° from M31, not obviously members of a co-moving group of satellites like LGS 3 and IC 10 (Ibata et al. 2013; Tully 2013), and spanning almost 60° on the sky, opens up very promising avenues for a measure of the M31 proper motion that is independent from its direct but arduous determination (Sohn et al. 2012).

Finally, the discovery of Per I already brings the number of likely M31 satellite dwarf galaxies with $M_V < -6.5$ to at least 34 (30 dwarf spheroidal, 3 dwarf elliptical, 1 compact elliptical). Moreover, this number is expected to be a significant underestimation of the true number of M31 dwarf galaxies

THE ASTROPHYSICAL JOURNAL LETTERS, 779:L10 (5pp), 2013 December 10

down to this magnitude since the fainter systems can currently only be found in PAndAS and dwarf galaxy detection limits are shallower in regions that are just covered by the SDSS or PS1. We nevertheless already know many more M31 than Milky Way dwarf galaxies, even if we include the fainter Milky Way systems discovered in the SDSS. This trend parallels that observed for globular clusters (e.g., Caldwell et al. 2011; Huxor et al. 2011). Given that the number of dwarf galaxies orbiting a host correlates with their host's mass (e.g., Starkenburg et al. 2013), it would be surprising if M31 were not significantly more massive than the Milky Way.

N.F.M. thanks Rodrigo Ibata for fruitful discussions and gratefully acknowledges the CNRS for support through PICS project PICS06183. N.F.M., E.F.S., and H.-W.R. acknowledge support by the DFG through the SFB 881 (A3). C.T.S. and E.F.B. acknowledge support from NSF grant AST 1008342.

The Pan-STARRS1 Surveys (PS1) have been made possible through contributions of the Institute for Astronomy, the University of Hawaii, the Pan-STARRS Project Office, the Max-Planck Society and its participating institutes, the Max Planck Institute for Astronomy, Heidelberg and the Max Planck Institute for Extraterrestrial Physics, Garching, The Johns Hopkins University, Durham University, the University of Edinburgh, Queen's University Belfast, the Harvard-Smithsonian Center for Astrophysics, the Las Cumbres Observatory Global Telescope Network Incorporated, the National Central University of Taiwan, the Space Telescope Science Institute, the National Aeronautics and Space Administration under grant No. NNX08AR22G issued through the Planetary Science Division of the NASA Science Mission Directorate, the National Science Foundation under grant No. AST-1238877, the University of Maryland, and Eotvos Lorand University (ELTE).

REFERENCES

- Aihara, H., Allende Prieto, C., An, D., et al. 2011, ApJS, 193, 29
- Bell, E. F., Slater, C. T., & Martin, N. F. 2011, ApJL, 742, L15
- Brasseur, C. M., Martin, N. F., Macciò, A. V., Rix, H.-W., & Kang, X. 2011, ApJ, 743, 179
- Bressan, A., Marigo, P., Girardi, L., et al. 2012, MNRAS, 427, 127
- Brown, T. M., Tumlinson, J., Geha, M., et al. 2012, ApJL, 753, L21
- Caldwell, N., Schiavon, R., Morrison, H., Rose, J. A., & Harding, P. 2011, AJ, 141.61
- Conn, A. R., Ibata, R. A., Lewis, G. F., et al. 2012, ApJ, 758, 11
- Huxor, A. P., Ferguson, A. M. N., Tanvir, N. R., et al. 2011, MNRAS, 414, 770 Ibata, R. A., Lewis, G. F., Conn, A. R., et al. 2013, Natur, 493, 62
- Kaiser, N., Burgett, W., Chambers, K., et al. 2010, Proc. SPIE, 7733, 77330E Magnier, E. 2006, in The Advanced Maui Optical and Space Surveillance Technologies Conf., ed. S. Ryan (Maui, HI: The Maui Economic Development Board), 50
- Magnier, E. 2007, in ASP Conf. Ser. 364, The Future of Photometric, Spectrophotometric and Polarimetric Standardization, ed. C. Sterken (San Francisco, CA: ASP), 153
- Magnier, E. A., Liu, M., Monet, D. G., & Chambers, K. C. 2008, in IAU Symp. 248, A Giant Step: from Milli- to Micro-arcsecond Astrometry, ed. W. J. Jin, I. Platais, & M. A. C. Perryman (Cambridge: Cambridge Univ. Press), 553
- Makarov, D., Makarova, L., Rizzi, L., et al. 2006, AJ, 132, 2729
- Martin, N. F., de Jong, J. T. A., & Rix, H.-W. 2008, ApJ, 684, 1075
- Martin, N. F., Ibata, R. A., McConnachie, A. W., et al. 2013a, ApJ, 776, 80
- Martin, N. F., McConnachie, A. W., Irwin, M., et al. 2009, ApJ, 705, 758
- Martin, N. F., Slater, C. T., Schlafly, E. F., et al. 2013b, ApJ, 772, 15
- McConnachie, A. W., Irwin, M. J., Ibata, R. A., et al. 2009, Natur, 461, 66
- Metcalfe, N., Farrow, D. J., Cole, S., et al. 2013, MNRAS, 435, 1825
- Richardson, J. C., Irwin, M. J., McConnachie, A. W., et al. 2011, ApJ, 732, 76 Schlafly, E. F., & Finkbeiner, D. P. 2011, ApJ, 737, 103
- Schlafly, E. F., Finkbeiner, D. P., Jurić, M., et al. 2012, ApJ, 756, 158
- Schlegel, D. J., Finkbeiner, D. P., & Davis, M. 1998, ApJ, 500, 525
- Slater, C. T., Bell, E. F., & Martin, N. F. 2011, ApJL, 742, L14
- Sohn, S. T., Anderson, J., & van der Marel, R. P. 2012, ApJ, 753, 7
- Starkenburg, E., Helmi, A., De Lucia, G., et al. 2013, MNRAS, 429, 725
- Stetson, P. B. 1994, PASP, 106, 250
- Tonry, J. L., Stubbs, C. W., Lykke, K. R., et al. 2012, ApJ, 750, 99 Tully, R. B. 2013, Natur, 493, 31
- van der Marel, R. P., & Guhathakurta, P. 2008, ApJ, 678, 187
- Watkins, L. L., Evans, N. W., & An, J. H. 2010, MNRAS, 406, 264